## Human Integrin alpha V beta 6 (ITGAV&ITGB6) Heterodimer Protein, His Tag&Tag Free (MALS verified)

Catalog # IT6-H52E1





#### **Synonym**

Integrin alpha V beta 6,ITGAV&ITGB6

#### Source

Human ITGAV&ITGB6 Heterodimer Protein, His Tag&Tag Free(IT6-H52E1) is expressed from human 293 cells (HEK293). It contains AA Phe 31 - Val 992 (ITGAV) & Gly 22 - Asn 707 (ITGB6) (Accession # NP\_002201.1 (ITGAV) & AAI21179.1 (ITGB6)).

Predicted N-terminus: Phe 31 (ITGAV) & Gly 22 (ITGB6)

#### **Molecular Characterization**

ITGAV (Phe 31 - Val 992) NP_002201.1	Acidic Tail	Poly-his
ITGB6 (Gly 22 - Asn 707) AAI21179.1	Basic Tail	

Human ITGAV&ITGB6 Heterodimer Protein, His Tag&Tag Free, produced by co-expression of ITGAV and ITGB6, has a calculated MW of 112.9 kDa (ITGAV) & 79.6 kDa (ITGB6). Subunit ITGAV is fused with an acidic tail at the C-terminus and followed by a polyhistidine tag and subunit ITGB6 contains no tag but a basic tail at the C-terminus. The protein migrates as 85 kDa (ITGB6) and 140 kDa (ITGAV) when calibrated against <a href="Star Ribbon Pre-stained Protein Marker">Star Ribbon Pre-stained Protein Marker</a> under non-reducing (NR) condition (SDS-PAGE) due to glycosylation.

#### Endotoxin

Less than 1.0 EU per  $\mu g$  by the LAL method / rFC method.

### **Purity**

>95% as determined by SDS-PAGE.

#### **Formulation**

Lyophilized from 0.22  $\mu m$  filtered solution in 50 mM Tris, 150 mM NaCl, pH7.5 with trehalose as protectant.

Contact us for customized product form or formulation.

#### Reconstitution

Please see Certificate of Analysis for specific instructions.

For best performance, we strongly recommend you to follow the reconstitution protocol provided in the CoA.

#### Storage

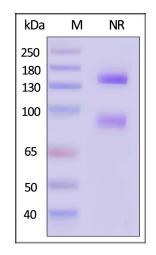
For long term storage, the product should be stored at lyophilized state at -20°C or lower.

Please avoid repeated freeze-thaw cycles.

This product is stable after storage at:

- -20°C to -70°C for 12 months in lyophilized state;
- -70°C for 3 months under sterile conditions after reconstitution.

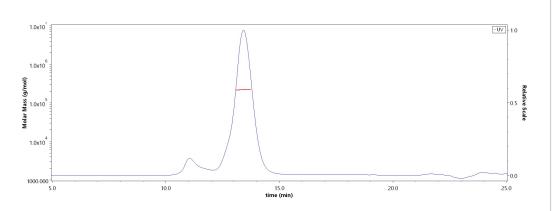
## **SDS-PAGE**



Human ITGAV&ITGB6 Heterodimer Protein, His Tag&Tag Free on SDS-PAGE under non-reducing (NR) condition. The gel was stained with Coomassie Blue. The purity of the protein is greater than 95% (With <u>Star Ribbon Pre-stained Protein Marker</u>).

### **Bioactivity-ELISA**

#### **SEC-MALS**



The purity of Human ITGAV&ITGB6 Heterodimer Protein, His Tag&Tag Free (Cat. No. IT6-H52E1) is more than 85% and the molecular weight of this protein is around 200-240 kDa verified by SEC-MALS.

Report

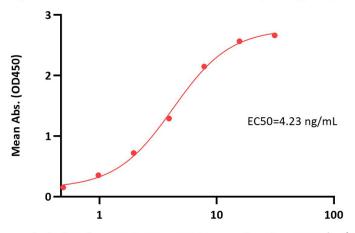


# Human Integrin alpha V beta 6 (ITGAV&ITGB6) Heterodimer Protein, His Tag&Tag Free (MALS verified)

Catalog # IT6-H52E1



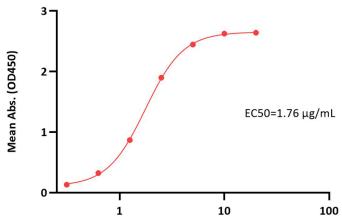
Human ITGAV&ITGB6 Heterodimer Protein, His Tag&Tag Free ELISA
0.5 µg of Human ITGAV&ITGB6 Heterodimer Protein, His Tag&Tag Free per well



Biotinylated Human Latent TGF-Beta 1, His,Avitag Conc. (ng/mL)

Immobilized Human ITGAV&ITGB6 Heterodimer Protein, His Tag&Tag Free (Cat. No. IT6-H52E1) at 5  $\mu$ g/mL (100  $\mu$ L/well) can bind Biotinylated Human Latent TGF-Beta 1, His,Avitag (Cat. No. TG1-H82Qb) with a linear range of 0.5-4 ng/mL (QC tested).

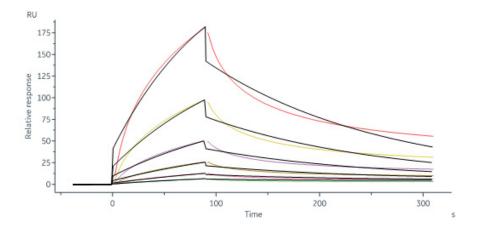
## Human ITGAV&ITGB6 Heterodimer Protein, His Tag&Tag Free ELISA $1~\mu g$ of Human Fibronectin per well



Human ITGAV&ITGB6 Heterodimer Protein, His Tag&Tag Free Conc. (μg/mL)

Immobilized Human Fibronectin at 10  $\mu$ g/mL (100  $\mu$ L/well) can bind Human ITGAV&ITGB6 Heterodimer Protein, His Tag&Tag Free (Cat. No. IT6-H52E1) with a linear range of 0.313-2.5  $\mu$ g/mL (Routinely tested).

## **Bioactivity-SPR**



Fibronectin fragment, premium grade (Cat. No. FIN-H5113) immobilized on CM5 Chip can bind Human ITGAV&ITGB6 Heterodimer Protein, His Tag&Tag Free (Cat. No. IT6-H52E1) with an affinity constant of 1.23  $\mu$ M as determined in a SPR assay (Biacore 8K) (Routinely tested).

## Background

Integrin alpha V beta 6 is a heterodimer of beta-6 associating with alpha-V. Integrin alpha-V beta-6 is a receptor for fibronectin and cytotactin. It recognizes the sequence R-G-D in its ligands. Internalisation of integrin alpha-V beta-6 via clathrin-mediated endocytosis promotes carcinoma cell invasion. Also, Integrin alpha-V beta-6 acts as a receptor for coxsackievirus A9 and coxsackievirus B1 as well as herpes simplex virus-1/HHV-1. Furthermore, it binds the TGF-beta latency-associated peptide (LAP) and activates TGF-beta 1 or TGF-beta 3 from large latent complexes. This activation requires interaction with LTBP-1 and fibronectin, and is enhanced by PAR-1.

